
Landscape Design 1 Macgowan Hall Courtyard

Prepared by: Kyle Massie




Macgowan Hall Courtyard - Site Analysis













Prevailing Winds



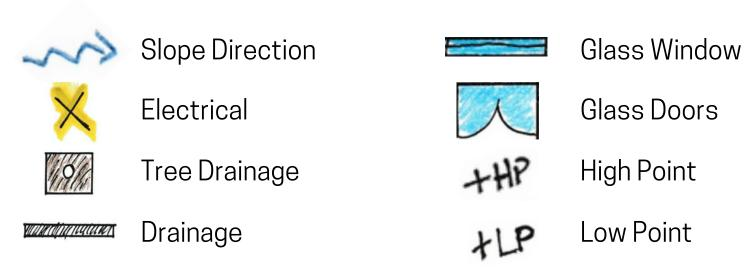




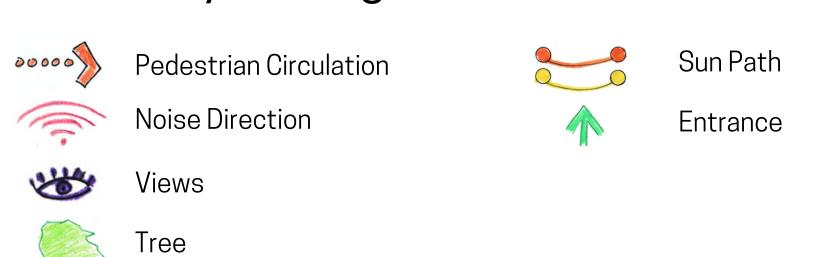


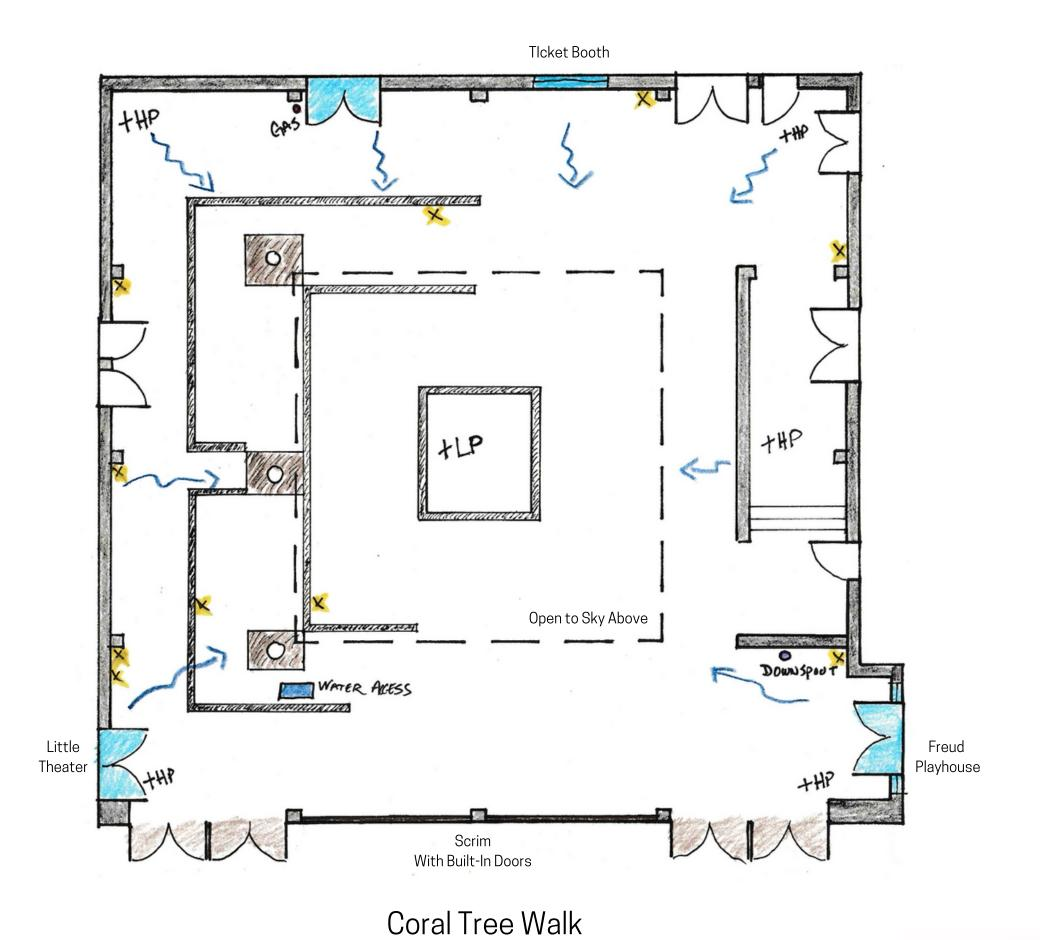
Existing Planter Boxes, Trees, and Drainage

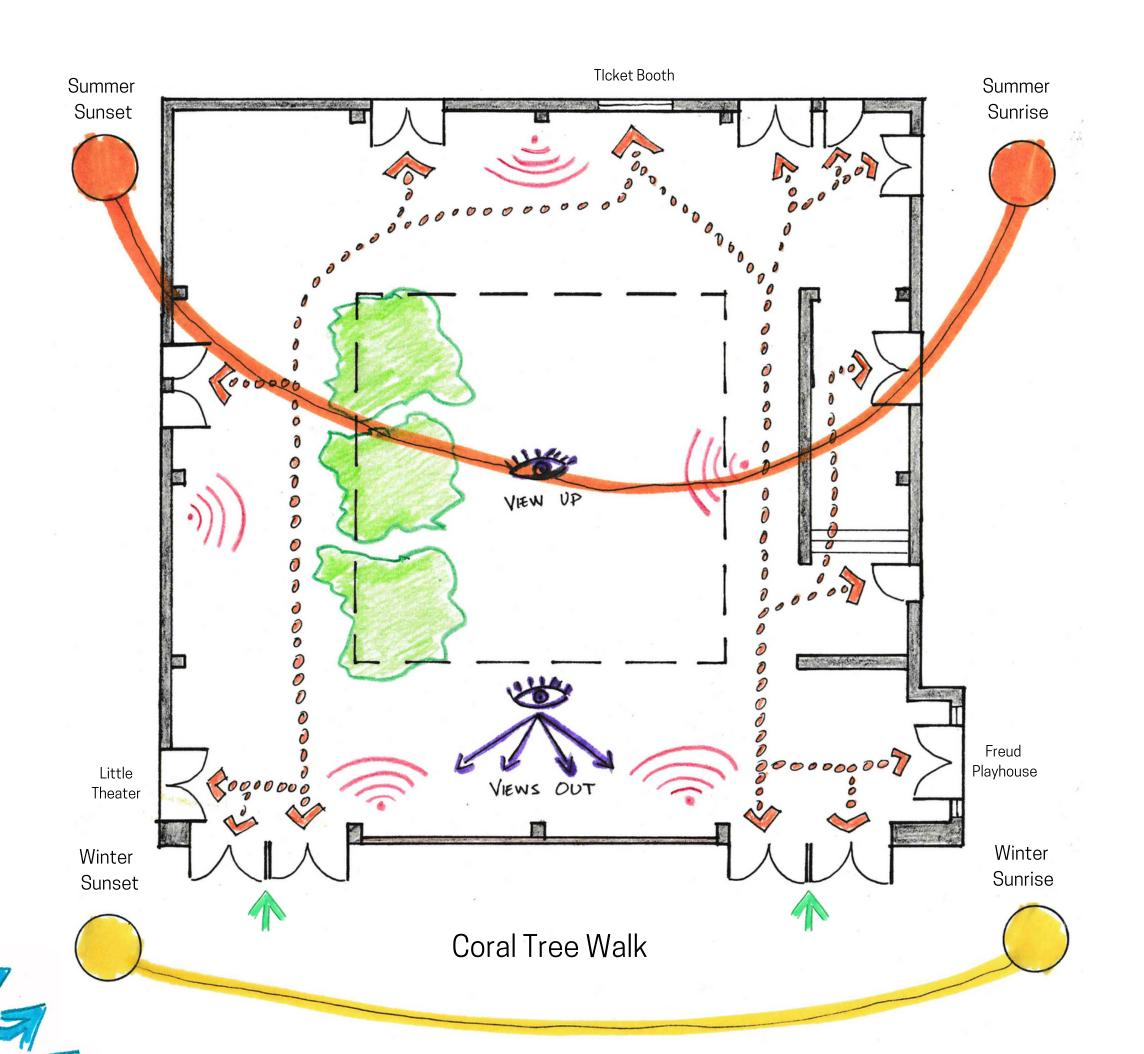
Site Inventory Legend

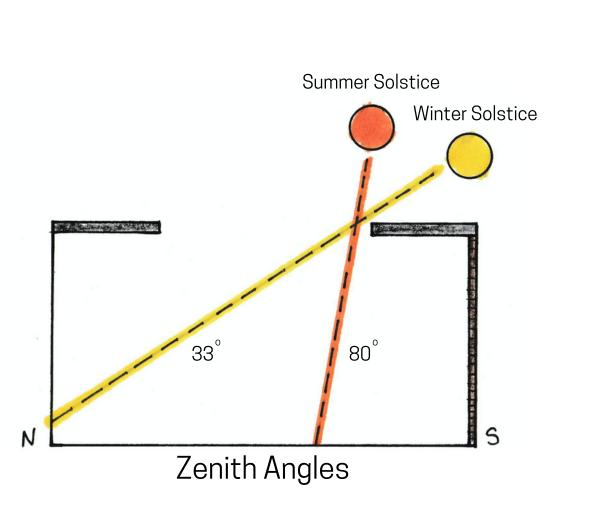


Site Analysis Legend









Kyle Massie

COURSE:

Landscape Design 1

INSTRU

Steven Chavez

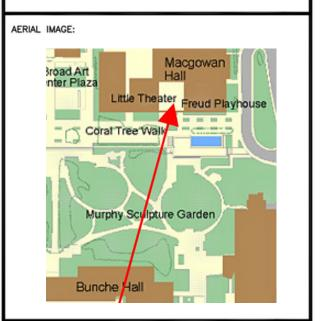
SITE NAME AND ADDRESS:

Macgowan Hall Courtyard

245 Charles E Young Dr E Los Angeles, CA 90095

DRAWING TITL

Site Inventory / Analysis



DRAWING NOTES:

- Courtyard Dimensions 60' L x 60' W x 30' H

- Drainage moves from outside edges down to center

- Trees stretching to sky through central opening

- Echos seem to disapate inward and upward

NORTH ARROW:




SCALE BAR:

DRAWING SCALE: 1/8" = 1'-0"SHEET NUMBER: SHEET NUMBER IN SET:

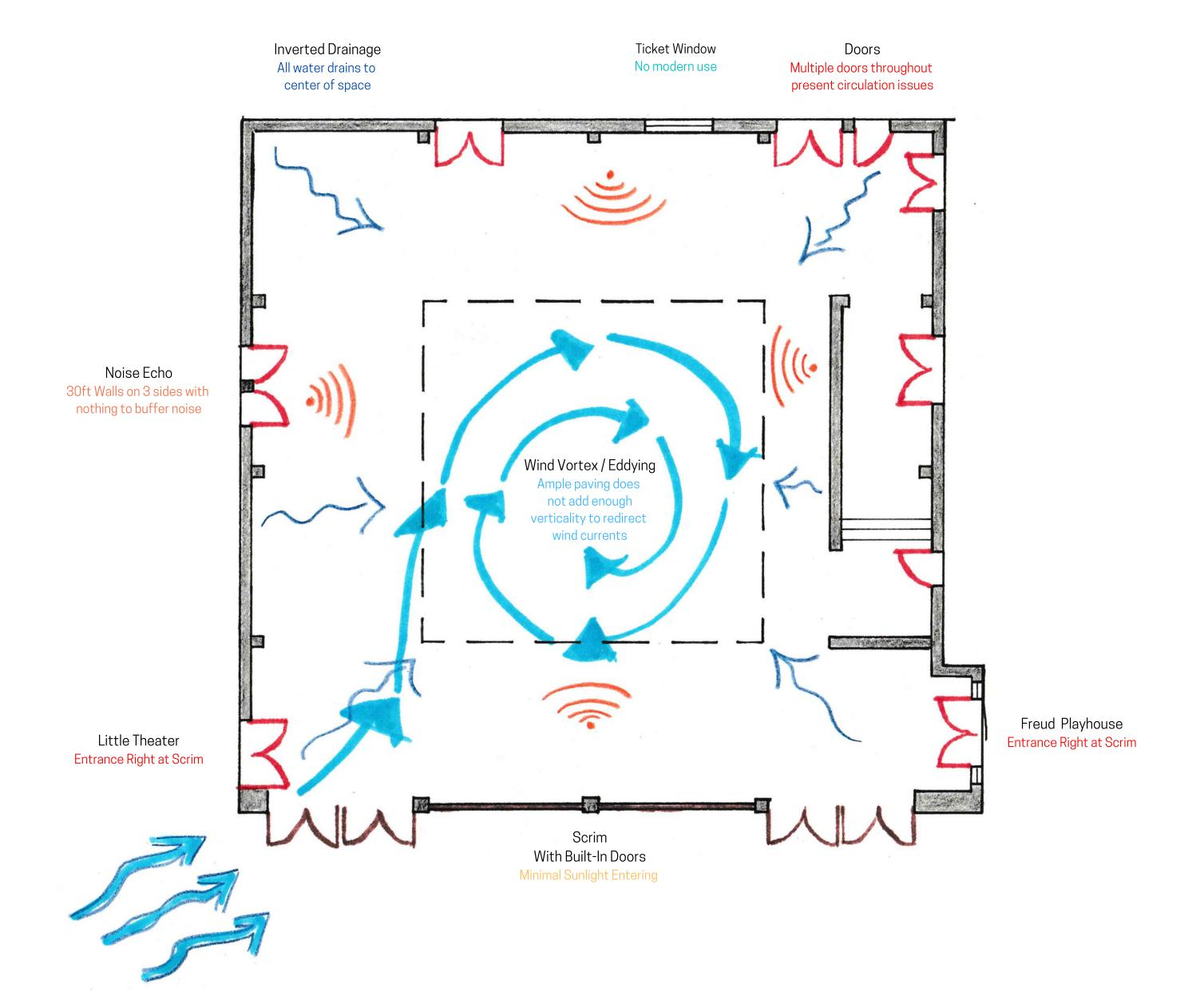
1 of 5

Macgowan Hall Courtyard - Constraints / Opportunities

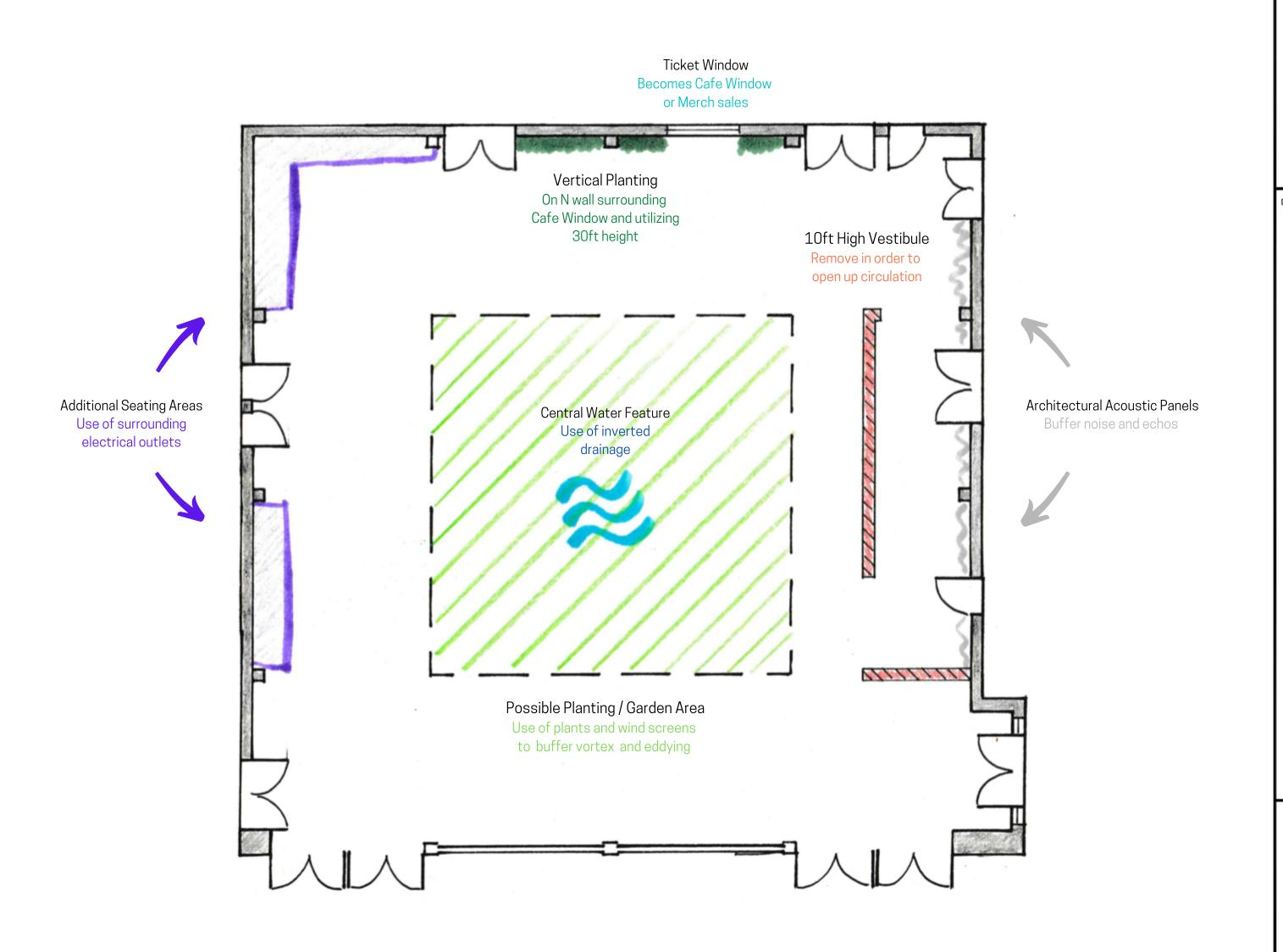




Site Constraints



Site Opportunities



Kyle Massie

COURSE:

Landscape Design 1

INST

Steven Chavez

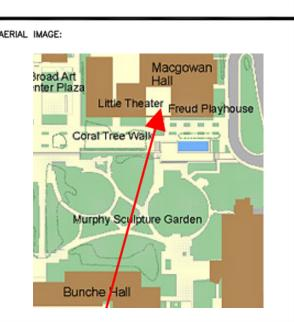
SITE NAME AND ADDRESS:

Macgowan Hall Courtyard

245 Charles E Young Dr E Los Angeles, CA 90095

DRAWING 1

Site Constraints / Opportunities



- Courtyard Dimensions 60' L x 60' W x 30' H

- Dashed Square in center is open skylight

NORTH ARROW:



SCALE BAR:

1/8" = 1'-0"

L-2 SHEET NUMBER IN SET:

Macgowan Hall Courtyard - Design Concepts

Concept 1 - The Eye

The center of the space is the main focal point. With an audible water feature and surrounding planting you can have a respite on centrally located benching which mimics the existing bench on site. The top floor is a suspended circle within the square walls and can be accessed by stairs or lift. You can view directly down to planting and water feature or out to the sculture garden facing south.

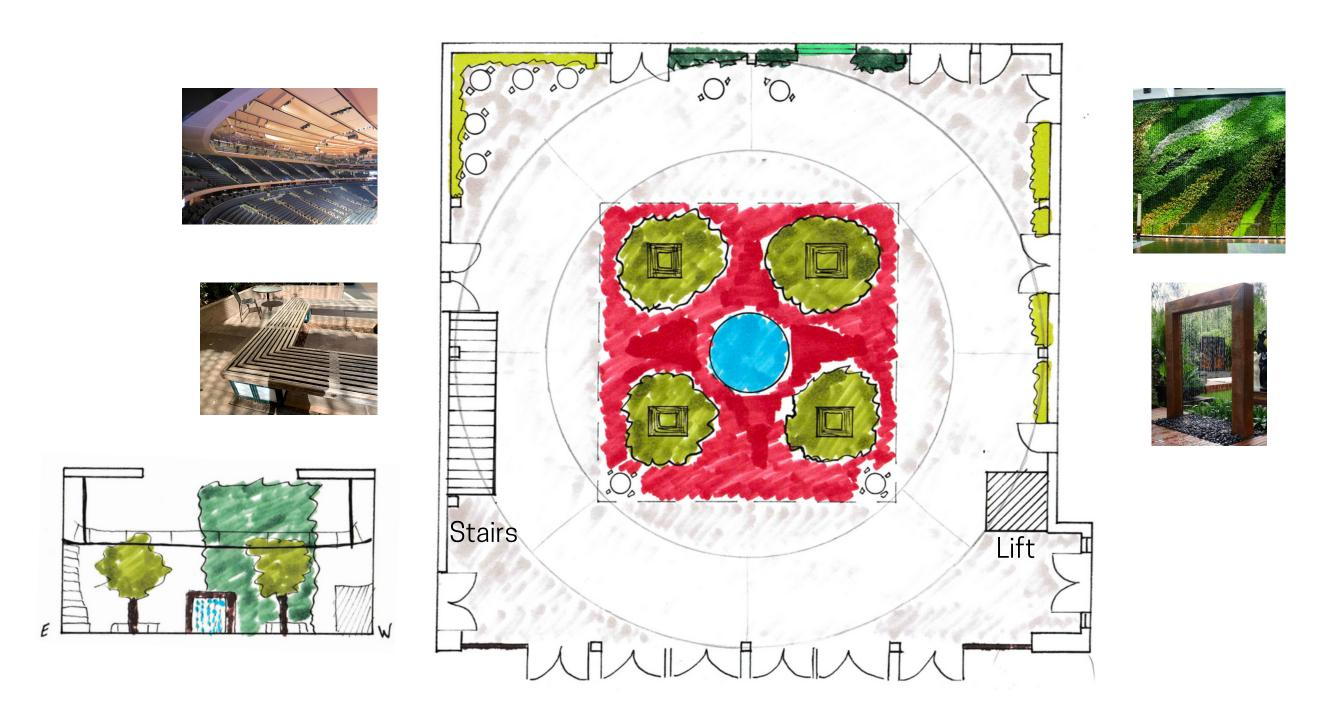
Concept 2 - Oasis

This concept is about three different levels. You have the sunken plane, ground plane and elevated plane. You choose which best suits your mood and idea of the space. The sunken rain garden and elevated planting reminds me of a desert Oasis where you can refresh from the hot day.

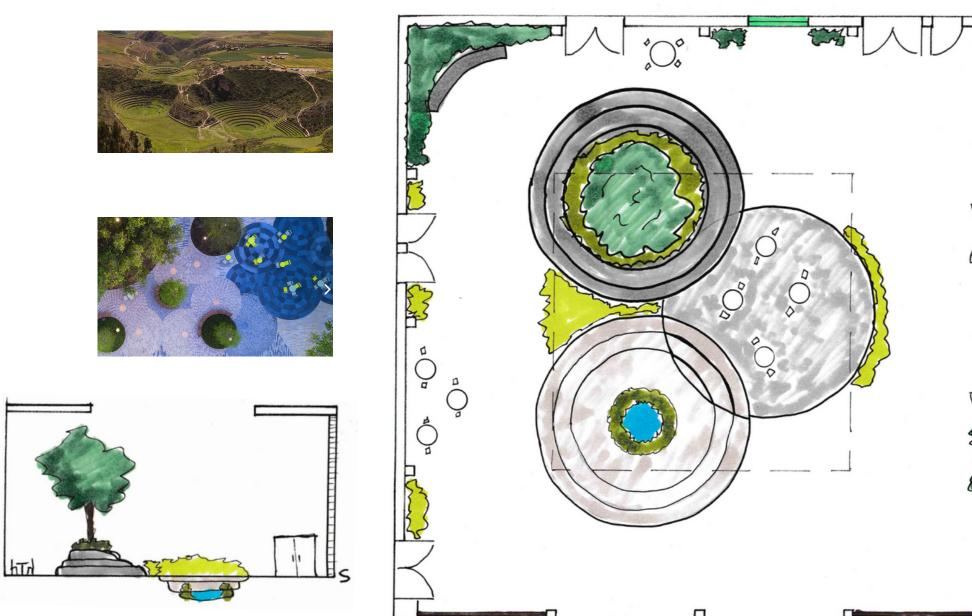
Concept 3 - Criss Cross

The X pattern of circulation is the theme of this design with planting on the North / South sides and sunken seating to the East and West of center. I envision the seating as nice congregation space anytime of year or before/after shows to either theater. Planting on all sides to keep the space feeling lively and green as well as noise softening architectural materials on wall panels.

Concept 1



Concept 2

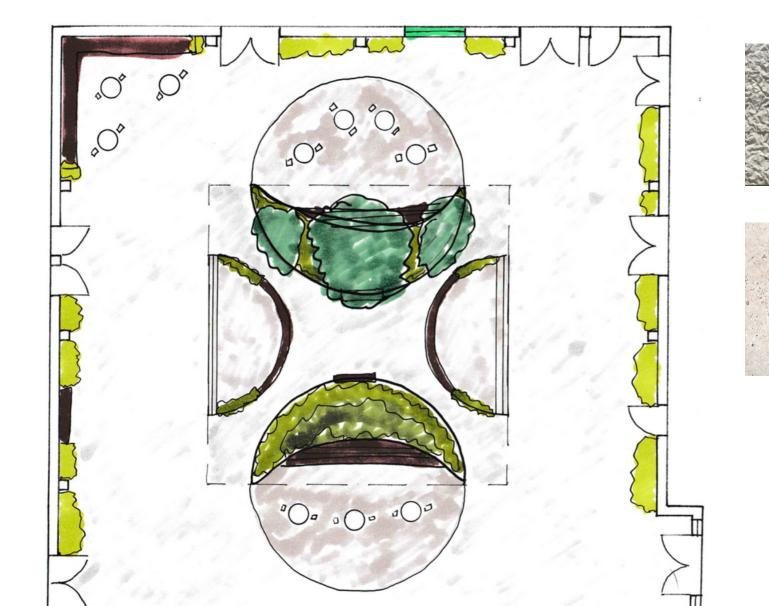

















NORTH ARROW:



Kyle Massie

Landscape Design 1

Steven Chavez

Macgowan Hall

Courtyard

245 Charles E Young Dr E

Los Angeles, CA 90095

Three Design

Solutions

SITE NAME AND ADDRESS:

SCALE BAR:

0 5' 20

1/8" = 1'-0"

t number:

L-3

SHEET NUMBER IN SET:

3 of 5

DRAWING NOTES:

- Courtyard Dimensions

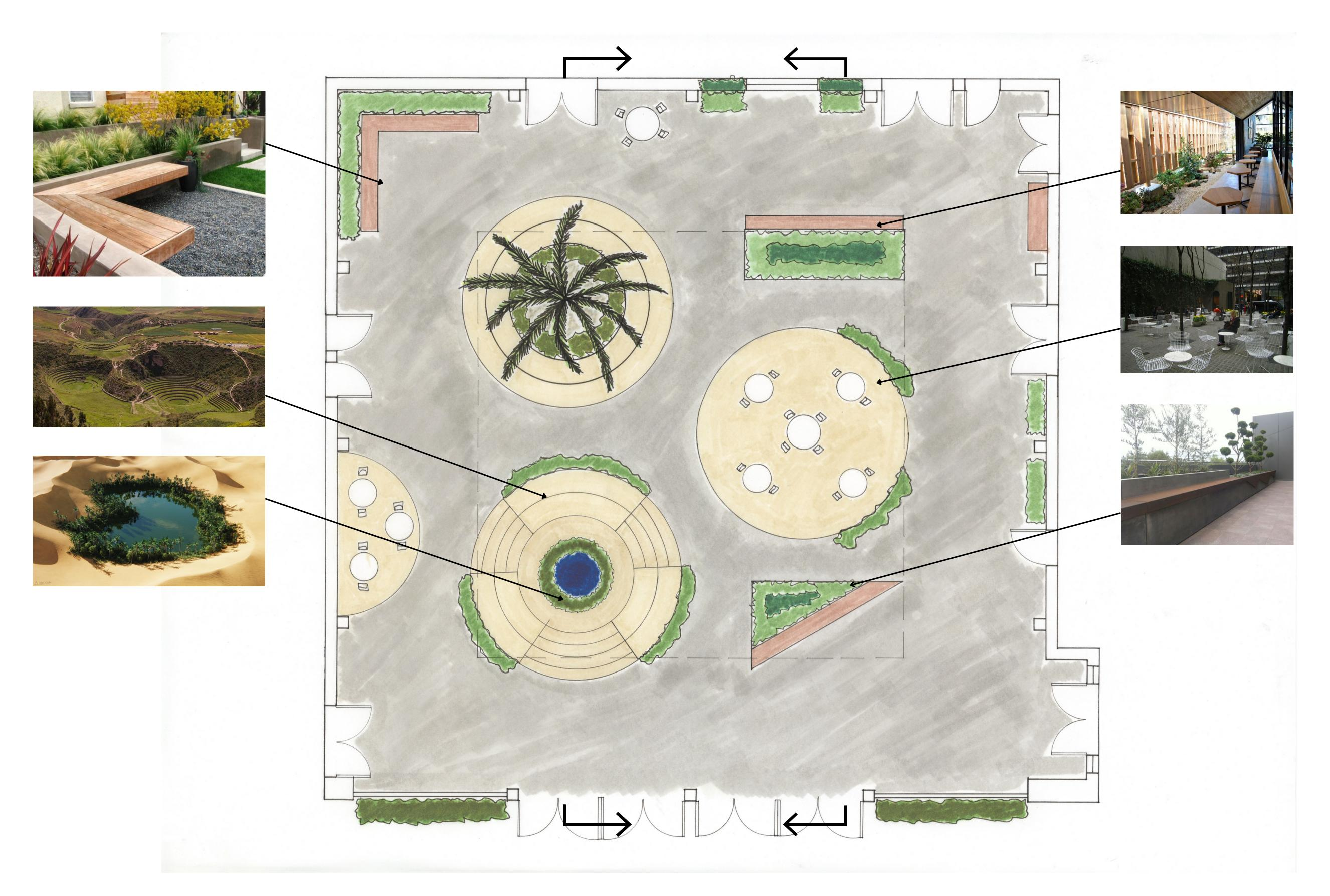
- Dashed Square in center

60'Lx60'Wx30'H

is open skylight

Macgowan Hall Courtyard - Final Site Plan

Urban Oasis



STUDENT NAME:

Kyle Massie

COURSE:

Landscape Design 1

INSTRUCTO

Steven Chavez

SITE NAME AND ADDRESS:

Macgowan Hall Courtyard

245 Charles E Young Dr E Los Angeles, CA 90095

DRAWING 1

Final Site Plan



DRAWING NOTE

I imagine this courtyard as a peaceful respite for all, whether waiting for a show or just enjoying a leisurely stroll through campus. I wanted to soften the hard square with round geometry and lush plantings. I wanted a feeling of warmth as you enter to contrast the hard industrial scrim. There are multiple walking paths so people can find their own way rather than jet directly to the theaters. There is bench seating as well as mobile tables and chairs. The elevation and excavation pay homage to the concept of the outdoor sculpture garden immediately to the south.

NORTH ARROW:



0 5' L l


1/4" = 1'-0"


SHEET NUMBER:

4 of 5

Macgowan Hall Courtyard - Section Elevation / Perspective

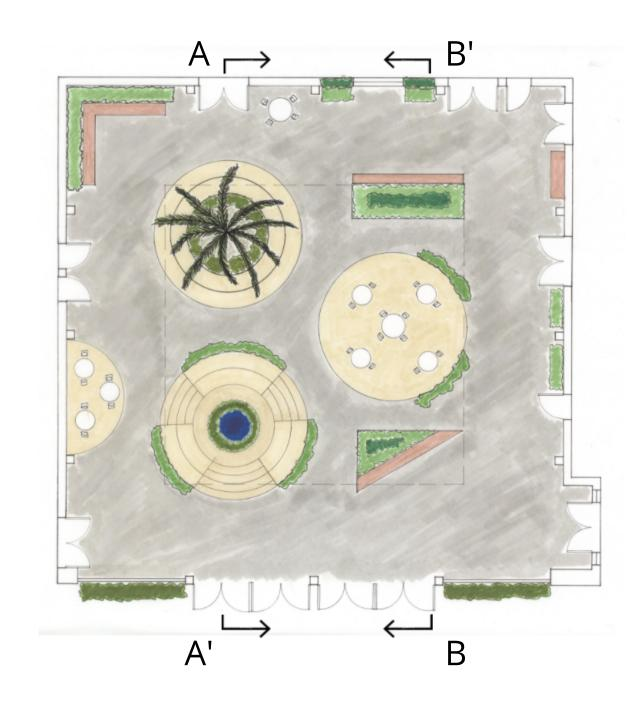
Section Elevations





<u>Perspective</u>





Kyle Massie

COURSE:

Landscape Design 1

INSTRUCTO

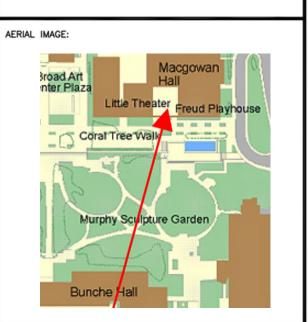
Steven Chavez

SITE NAME AND ADDRE

Macgowan Hall Courtyard 245 Charles E Young Dr E Los Angeles, CA 90095


AWING TITLE:

Section / Elevations & Perspective



DRAWING NOTES:

NORTH ARRO



DRAWING SCALE:

3/16" = 1'-0"

L-5 SHEET NUMBER IN SET:

Macgowan Hall Courtyard - Model

















